





# INTERNATIONAL JOURNAL OF ENGINEERING SCIENCES & RESEARCH TECHNOLOGY

# ELIMINATING FOUR WAVE MIXING WITH DYNAMIC CHANNEL SHUFFLING IN DWDM OPTICAL NETWORK

## Alisha Jain\*, Harpreet Kaur

\* Student, Deptt. of Electronics and Communication, BBSBEC, Fatehgarh Sahib, Punjab, India Assistant Professor, Deptt. of Electronics and Communication, BBSBEC, Fatehgarh Sahib, Punjab

#### DOI: 10.5281/zenodo.55623

## ABSTRACT

Optical Fiber systems are major telecommunication base for worldwide broadband networks. The bandwidth capacity is increased by using DWDM optical networks. But in DWDM Optical Communication System, the nonlinear effects degrades the system performance. FWM is a nonlinear effect that appears at very high optical power and dense channel spacing. When the channels are equally spaced in a DWDM system, the new waves will be generated by FWM and these new waves will drop at channel frequencies, giving rise to crosstalk. Four-wave mixing (FWM) is a parametric approach in which distinct frequencies interact causing the generation of new spectral components. Coming generation optical networks insists on the use of the high input power and high bandwidth capacity to accomplish bigger data rates. However, enlarging input power and reducing channel spacing create nonlinear effects including Four Wave Mixing (FWM). So a technique using circular polarizers along with proposed algorithm namely Dynamic wavelength shuffling algorithm is implemented which results in reduction of FWM to a greater extent and results are formulated in terms of Q-factor, SNR and BER.

KEYWORDS: BER, Q-FACTOR, SNR, FWM.

#### **INTRODUCTION**

Optical fiber communication is a means of transferring information from one place to another by forwarding pulses of light via an optical fiber [2]. Wide bandwidth signal transmission with less delay is a important factor in present day applications. DWDM Optical fibers networks provide huge and incomparable transmission bandwidth with too small latency, and are now the transmission intermediate of choice for high data rate and long distance transmission in telecommunication networks. Numerous channels of information can travel over a single fiber each using an separate wavelength in Dense Wavelength Division Multiplexing (DWDM)[2]. But in Optical Communication System, the nonlinear effects degrades the system performance due to dense channel spacing. As nonlinear effects appears at very high optical power and dense channel spacing, they become important in DWDM . Four Wave Mixing (FWM ) is one of the degradation effects in the WDM system with dense channel spacing. FWM is due to changes in the refractive index with optical power called optical Kerr effect[11][6][5]. Four-wave mixing (FWM) is a parametric approach in which distinct frequencies interact causing the generation of new spectral components[3][9]. When the channels are equally spaced in a WDM system, the new waves generated by FWM coincides with channel frequencies giving rise to crosstalk[3][9]. The new frequencies generated by FWM drops into signal channels, which reduces the signal-to-noise ratio (SNR) and raises bit error rate (BER) of the system. Therefore, mitigating FWM effects in the DWDM is very important [4].

So a technique including circular polarizers is used which changes the polarization of input pulses and converts it into left and right handed polarized pulses before multiplexer which results in reduction of FWM to a greater extent [1].But this polarization effect is only applicable to default nature of optical communication. This means that number of users accessing optical links with circular polarization is quite low when compared to real time optical network traffic is concerned. This concern is real problem when we used optical communication for general purposes and peak hour of



# [Jain\* et al., 5(6): June, 2016]

#### IC<sup>™</sup> Value: 3.00

#### ISSN: 2277-9655 Impact Factor: 4.116

traffic reached. Our proposed solution will sort this issue with introduction of dynamically channel shuffling algorithm.

In this research, the avoidance of congestion in Wavelength division multiplexing optical networks is done by developing wavelength shuffling algorithm scheme in OPNET Simulator. Execution measure are done on the basis of parameters, for example, Bit error rate, Quality element and SNR.

Thus, the paper presents the elimination of FWM in DWDM optical networks by using the proposed algorithm taking into account all the parameters.

#### SIMULATION SET UP

All the simulations are performed in Opnet at a bit rate of 1 Gbps with sequence length of 128 bits. The experimental values of our optical communication system consists of WDM transmitter containing 12 channels at a spacing of 200 GHz each .Channel frequencies are from 193 THz to 194.6THz. RZ and NRZ modulation is used in transmitters followed by WDM multiplexer. MUX is connected to a Dispersion Compensating Fiber (DCF) having area of 80 m<sup>2</sup> and 100 km length having dispersion of 80 ps/nm/km and dispersion slope of 0:075 ps/nm<sup>2</sup>/km with attenuation of 0:2 dB/km. DCF is followed by Erbium Doped Fiber Amplifier (EDFA) of 10 dB gain with zero noise figure. On the receiver side, their a DEMUX followed by the optical receiver with cutoff frequency greater than 0.8 Hz.

#### **Employing Circular Polarizers**

Circular polarizers alter the azimuthal polarization of arriving pulses into -90 degree and +90 degrees irregardless it is polarized left or right handly. Azimuthal polarization is the technique in which the polarization vector is tangential to the shaft of light. In this way the electric field of adjoining pulses is at 180 degree of each other so the interaction of neighbouring pulses is less which therefore leads in the minimization of FWM [1].

The circular polarizers have been used in the optical communication network The transmitter is attached to circular polarizers alternatively having right as well as left hand polarization i.e., if first channel is fixed to left hand circular polarizer then second channel is fixed to right hand polarizer, and so on. Circular polarizers are provided to the MUX which is connected to DCF [1].

#### **Employing Dynamic Channel Shuffling Algorithm**

There is need of huge resources for fulfilling the rapidly increasing requirement of the communication. Optical fiber network contributes such as big amount of bandwidth with less delay and drop, so can be used for fulfilling increasing needs. The main focus is on implementing a good solution for dynamic changing conversion algorithm which provides routing according to the resources available in the whole network. Proposed work processed the algorithm in pair wise distribution of wavelength assignment and has sorted the availability of frequencies on which communication need to process. This has sorted the issue of blocking or conversion of wavelength on intermediate nodes of optical network which directly lead to better flow and congestion avoidance[10]. Furthermore, wavelength converters are expensive [8][12]. So we generate a new mechanism of frequency coverage but finding the aggregate value of paired paths with equal frequency matching. In this process we select the best two paths at initial stage after processing frequency matching algorithm in related study and then apply, aggregated scheme which will possibly shuffle the path if required for particular wavelength.

#### Algorithm:

The proposed algorithm is evolved to decrease the cost factor and to enhance the performance of the optical fibre network[7]. The algorithm is given below:-

- 1. Firstly find the routes having one or more free wavelengths from source node and list them.
- 2. Choose first two routes  $R_1$  and  $R_2$  from the list undergoing minimum frequency conversion and put  $R_P \leftarrow R_1$ and  $R_s \leftarrow R_2$ .
- 3. Send the request  $R_Q$  on  $R_1$  and  $R_2$  with the information about destination, route, wavelength status for outgoing route, route cost, route time and load per link.
- 4. Check if the next node is not the destination node , if not then {



## [Jain\* *et al.*, 5(6): June, 2016] IC<sup>TM</sup> Value: 3.00

- i. Collect the request  $R_Q$  and check out the information on signal.
- ii. Make a List of all the free wavelengths on route to the next node.
- iii. If no free wavelength is there, then  $R_Q$  fails otherwise compare the wavelength of  $R_Q$  with the available wavelengths. If wavelength matches then  $X_R$  is not required and select that wavelength otherwise  $X_R$  will be required
- iv. Add on  $R_Q$  the information about the need of  $X_R$ , Load as well as wavelength status of outgoing route.
- v. Send  $R_Q$  to next node.
- }
- Otherwise go to 6.
- 5. Go to 4.
- 6. do
- {
- i. Obtain the information with  $R_Q$  for R.
- ii. Calculate N<sub>R</sub>, L<sub>R</sub>, X<sub>R</sub>, T<sub>R</sub>
- 7. Calculate the Integrated route  $cost (C_I(R))$  of route R through

 $C_{I}(R) = \varepsilon (N_{R}) + \lambda (L_{R,)} + \kappa (X_{R}) + \eta (T_{R}) + \zeta (S_{R})$ (1) where  $\varepsilon$ ,  $\zeta$ ,  $\eta$ ,  $\kappa$  are the parameters with value from 0 to 1 and  $\lambda$  is the parameter whose value is to be taken into account as the ratio of the rate of wavelength converters and optical fibers [7].

where  $N_R$ ,  $L_R$ ,  $X_R$ ,  $S_R$ ,  $T_R$  are the number of routes, load per route, frequency converter, superimpose value and total link load respectively.

#### Figure 1:

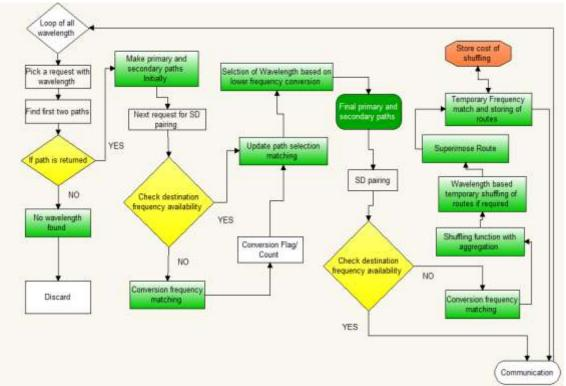


Figure 1: Flow chart of proposed algorithm

# ISSN: 2277-9655 Impact Factor: 4.116



#### [Jain\* et al., 5(6): June, 2016]

## **ICTM Value: 3.00**

- 8. Compare  $C_{I}(R)$  of both routes and select the primary and backup route by using compare algorithm [7].
- 9. Choose next two routes from the list; Go to (3) till the list ends.
- 10. Check selected paths as primary routes and aggregate with shuffling functions.
- 11. If route frequency mismatch on intermediate; Go to (12).
- 12. Check mismatch alternative with shuffling to aggregate route. Superimpose path shuffling with available wavelength match.
- 13. Return  $S_R$  value and continue routing till halt by network policy.

## **RESULTS AND DISCUSSION**

Simulation has been performed in OPNET for the two scenarios –one employing circular polarizers and the second employing optimization consisting of both circular polarizers as well as the proposed algorithm. A graphical comparison on the basis of execution parameters - SNR, Q-factor and BER has been done for both the scenarios.

It can be seen from figure.2 and table.1, the average value of SNR for optimization and circular polarization techniques is 36 and 34.6 respectively. So from the results we can say using the proposed algorithm there is a improvement in the value of SNR.

## Figure 2:

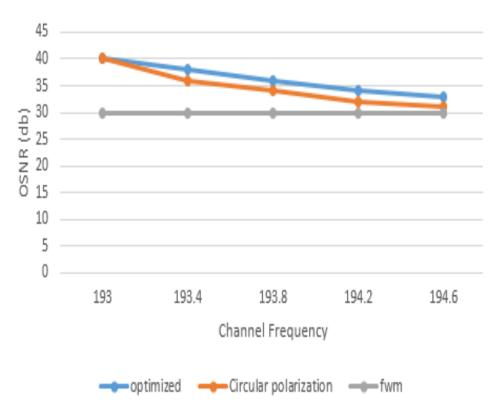


Figure 2: Comparison of SNR at different channel frequencies

The average value of Q-factor for optimised and circular polarizer scenarios is 30.8 and 26.2 approximately as noticed from table.2 and figure.3. On comparing we can see the Q-factor has been improved in case of optimization.

## ISSN: 2277-9655 Impact Factor: 4.116



Figure 3:

ISSN: 2277-9655 Impact Factor: 4.116

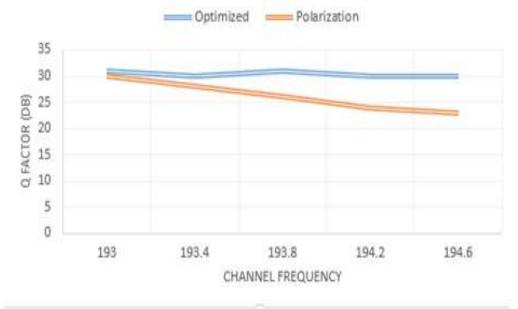


Figure 3: Comparison of Q-factor at different channel frequencies

From Figure 4. and table.3 it is can be seen that the bit error rate is 8.09e-06 and 9.6e-06 for optimised and circular polariser scenario respectively. So it is clear by employing optimization the BER is improved. The simulation results are revealing the improvement in these parameters.

#### Figure 4:

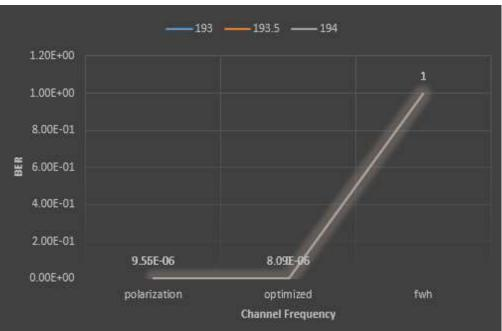


Figure 4: Comparison of BER at different channel frequencies



#### Tables:

#### Table 1. SNR at different channel frequencies

Frequencies→	193 (HZ)	193.4 (HZ)	193.8 (HZ)	194.2 (HZ)	194.6 (HZ)	Average Value
CIRCULAR POLARIZATION(dB)	40	36	34	32	31	34.6
OPTIMIZED(dB)	40	38	36	34	32	36

## Table 2. Q-factor at different channel frequencies

Tuble 2. g Judior ut uffer ent entannet frequencies						
Frequencies →	193	193.4	193.8	194.2	194.6	Average
	(HZ)	(HZ)	(HZ)	(HZ)	(HZ)	Value
						(HZ)
CIRCULAR	30	27	26	24	24	26.2
POLARIZATION(dB)						
OPTIMIZED(dB)	31	30	31	31	31	30.8

#### Table 3. BER at different channel frequencies

$= \cdots \cdots = = = \cdots \cdots = j + 1 \cdots = j + j + j + 1 \cdots = j + j + j + 1 \cdots = j + j + j + 1 \cdots = j + j + j + j + j + j + j + j + j + j$						
Frequencies →	193	193.5	194			
	(HZ)	(HZ)	(HZ)			
CIRCULAR	0.00000957513	0.000009576419	0.000009737869			
POLARIZATION						
OPTIMIZED	0.000008	0.000008	0.000008			

## CONCLUSION

In WDM optical network FWM is the dominant nonlinearity, which not only limits the capacity of the network but also makes communication unreliable. So in this paper a optimization technique employing circular polarisers and the proposed algorithm has been described to eliminate FWM in optical networks. The proposed algorithm along with circular polarisers is providing optimized results as compared to the results obtained from only circular polarisation technique. Reduction in FWM can been seen through the improvement in the values of SNR, Q-factor and BER. Thus the FWM is eliminated using optimization which can been observed through the execution parameters.

#### REFERENCES

- [1] H.U. Manzoor, A.U. Salfiy, T. Mehmoodz and T. Manzoorx, "Reduction of Four Wave Mixing by Employing Circular Polarizers in DWDM Optical Networks," in 12th *International Bhurban Conference on Applied Sciences & Technology (IBCAST)*, January, 2015, pp.637-640.
- [2] S. E. Jenifa, K. Gokulakrishnan, "Performance Measures of DWDM System under the Impact of Four Wave Mixing," in *International Journal of Scientific Engineering and Research (IJSER)*, Volume 3, Issue 5, pp. 56-60, May 2015
- [3] V. K. Malik, A.K. Garg, "Simulation Analysis of Four Wave Mixing Effect in WDM Optical System," in International Journal of Innovative Science and Modern Engineering (IJISME), ISSN: 2319-6386, Volume-3 Issue-7, June 2015.
- [4] M. Bi, S. Xiao, J. Li, H. He, "A bandwidth-efficient channel allocation scheme for mitigating FWMin ultradense WDM-PON," Optik, vol. 125, no. 8, pp. 1957–1961, 2014.
- [5] N. Pandey, A.K.Jaiswal, M. Kumar, R. Saxena, "Performance Analysis of WDM Optical Communication System in the Presence of Four Wave Mixing (FWM) Under the Impact of Channel Spacing with Variable



#### [Jain\* et al., 5(6): June, 2016]

IC<sup>TM</sup> Value: 3.00

# ISSN: 2277-9655

**Impact Factor: 4.116** 

- Dispersion," in International Journal of Emerging Technology and Advanced Engineering Website, ISSN 2250-2459, Volume 4, Issue 4, April 2014
- [6] S. Kothari, K. Jaiswal, S. Vijayvargiya and A. Jabeena, "Analysis of four wave mixing in WDM optical fiber systems using labview," in *ARPN Journal of Engineering and Applied Sciences*, VOL. 9, NO. 8, AUGUST 2014, ISSN 1819-6608
- [7] M. Ali ,P. S. Saini, "Wavelength Assignment in Optical WDM Optical Network," in *International Journal Of Engineering And Computer Science*, ISSN:2319-7242 Volume 3 Issue 9 September, 2014 Page No. 8064-8070
- [8] V. Kaushik, R.S Chauhan, "Performance Analysis on Various Wavelength Assignment Algorithms with Traffic Grooming," in *Int. Conf. on Emerging Trends in Engineering and Technology*, DOI: 03.AETS.2013.3.139, © Association of Computer Electronics and Electrical Engineers, 2013, pp n0.288-294
- [9] G. Deshmukh, S. Jagtap, "Four Wave Mixing In DWDM Optical System," in *International Journal of Computational Engineering Research*, Vol, 03, Issue, 6, pp no.7-11, June 2013
- [10] N. Nag, I. Bala, "Comparative Study of Wavelength Assignment Algorithms for WDM Optical Network," in *International Journal of Engineering Research & Technology (IJERT)*, Vol. 2 Issue 10, October – 2013,ISSN: 2278-0181
- [11] R. Kaler, R.S. Kaler, "Investigation of four wave mixing effect at different channel spacing," Optik 123 (2012) 352-356
- [12] A. Sangeetha, K.Anusudha, S. Mathur and M. K. Chaluvadi, "Wavelength Assignment Problem in Optical WDM Network," in *International Journal of Recent Trends in Engineering*, Vol 1, No. 3, May 2009,pp no. 201-205.